MONACTION INTERNATIONAL ESG USD



February 2021

Key Data

Net Asset Value as of 26.02.2021 \$1563,72

Total net assets

\$ 14,26m

Reference currency

US Dollar (\$)

FUND DATA

Fund under Monegasque Law Bloomberg Ticker

MONPVUS MN

ISIN code

MC0010000990, MC0010001154 (Inst. Min. 1M)

Benchmark

95% MSCI World Gross Total Return Local Currency 5% Eonia

Recommended Investment horizon

Minimum 5 years

Profit allocation

Capitalisation

NAV Frequency

Daily

Management commission

1% / 0,75% (Inst.)

Subscription and redemption conditions

Orders are centralised every working day in Monaco at CMB Monaco at 11.00am, and executed based on the net asset value of that day. Commissions: subscriptions 2,5%, value date T+2; redemptions 1% / 0,75% (Inst.) value date

Inception date

05 July 2016

Depository Bank

CMB Monaco 23. avenue de la Costa

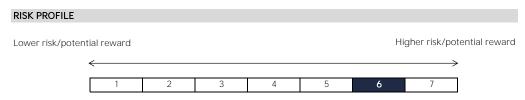
Principauté de Monaco

Net Asset Value publication mode

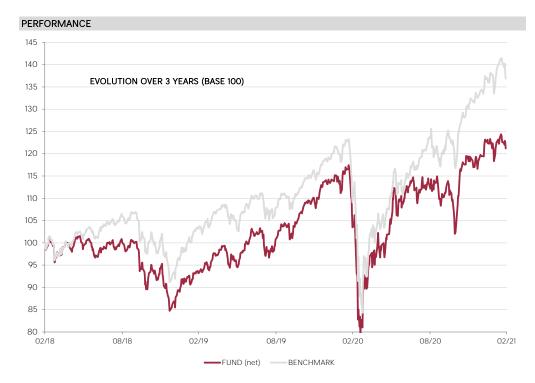
Published in the "Journal de Monaco" and displayed at the CMB Monaco headquarters and in CMB Monaco branches. Our funds' net asset values are regularly published and updated on the website www.cmb.mc

INVESTMENT UNIVERSE AND PHILOSOPHY

The fund MONACTION INTERNATIONAL ESG USD invests in international listed equities with robust environmental, social and governance (ESG) criteria relative to their sector through capital appreciation and diversification.



The risk indicator, based on past volatility, cannot cover all types of risks to which the fund may be exposed. It is possible that the past data used does not constitute a reliable indication of the future risk profile. The category associated with this fund is not a guarantee and can evolve with time. The lowest category is not synonymous with a "riskless" investment.



Past performance is not a guarantee of future performance, nor is it constant with time and does not constitute in any case a guarantee of future performance.

| CUMULATIVE PERFORMANCE | 1 month | 1 year | 3 years | 3y (ann.) | 5 years | 5y (ann.) |
|---------------------------|---------|--------|---------|-----------|---------|-----------|
| FUND (net) | 2,40% | 17,12% | 21,19% | 6,62% | 57,17% | 9,46% |
| BENCHMARK | 2,55% | 25,48% | 36,86% | 11,03% | 80,84% | 12,58% |
| | | | | | | |
| YEARLY PERFORMANCE | 2021 | 2020 | 2019 | 2018 | 2017 | 2016 |
| FUND (net) | 1,47% | 5,57% | 30,24% | -12,73% | 11,50% | 6,08% |
| BENCHMARK | 1,82% | 13,57% | 26,67% | -6,40% | 15,47% | 6,49% |
| | | | | | | |
| COMPARABLE FUNDS - (280) | | | | | | |
| UNIVERSE AVERAGE | | 13,93% | 24,64% | -11,07% | 22,71% | |
| FUND QUARTILE IN UNIVERSE | | 4 | 1 | 3 | 4 | |

MONACTION INTERNATIONAL ESG USD



February 2021

FUND MANAGEMENT COMPANY

Compagnie Monégasque de Gestion SAM 13, bd Princesse Charlotte Principauté de Monaco

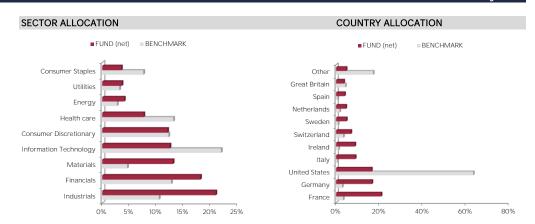
FUND MANAGER



Eric Tournier CMG

DISCLAIMER

The information contained in this document has as objective to inform the subscriber. This document is not intended as investment advice. No information or statements in this document should be considered as a recommendation. The funds under Monegasque law as well as the SICAV under Luxembourg law are exclusively distributed by CMB Monaco. Copies of this document and the complete prospectus can be obtained for free from CMB Monaco and Compagnie Monegasque de Gestion (CMG) as well as from the website www.cmb.mc.



TOP 10 POSITIONS OF 24

| NAME | COUNTRY | SECTOR | WEIGHT |
|------------------|---------------|------------------------|--------|
| INTESA SANPAOLO | Italy | Financials | 5,3% |
| SANDVIK AB | Sweden | Industrials | 4,8% |
| CRH PLC | Ireland | Materials | 4,7% |
| SIEMENS AG | Germany | Industrials | 4,7% |
| ASML HOLDING NV | Netherlands | Information Technology | 4,5% |
| AXA | France | Financials | 4,5% |
| AIR PRODS & CHEM | United States | Materials | 4,3% |
| SANOFI | France | Health care | 4,3% |
| BMW AG | Germany | Consumer Discretionary | 4,2% |
| SCHNEIDER ELECTR | France | Industrials | 4,2% |
| Total | | | 45,6% |

MANAGEMENT COMMENT

See French version.