# MONACO CORPORATE BOND EURO



May 2021

#### Key Data

*Net Asset Value as of 31.05.2021* 1 506,40 €

Total net assets

174,61 m€

Reference currency

Euro (€)

#### **FUND DATA**

Fund under Monegasque Law Bloomberg Ticker

MONCBEU MN

ISIN code

MC0010000487

Benchmark

85% ICE BoFAML EMU Corporate 1-10 years 15% Eonia

Recommended investment horizon

Minimum 3 years

Profit allocation

Capitalisation

**NAV Frequency**Daily

Management commission

1,00%

Subscription and redemption conditions

Orders are centralised every working day in Monaco at CMB Monaco at 11.00am, and executed based on the net asset value of that day. Commissions: subscriptions 0,7%, value date T+2; redemptions 0,7% value date T+2

Inception date

04 August 2008

Depository Bank

CMB Monaco 23, avenue de la Costa

Principauté de Monaco

# Net Asset Value publication mode

Published in the "Journal de Monaco" and Idisplayed at CMB Monaco headquarters and in CMB Monaco branches. Our funds' net asset values are regularly published and updated on the website www.cmb.mc

#### INVESTMENT UNIVERSE AND PHILOSOPHY

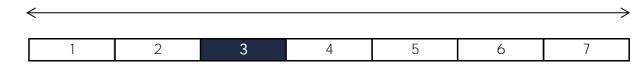
The fund MONACO CORPORATE BOND EURO invests mainly in private issuer "Investment Grade" bonds denominated in euro.

The management is discretionary and conviction based and the fund is diversified across sectors, ratings, interest rate sensitivities and seniorities.

### **RISK PROFILE**

Lower risk/potential reward

Higher risk/potential reward



The risk indicator, based on past volatility, cannot cover all types of risks to which the fund may be exposed. It is possible that the past data used does not constitute a reliable indication of the future risk profile. The category associated with this fund is not a guarantee and can evolve with time. The lowest category is not synonymous with a "riskless" investment.

#### **PERFORMANCE**



Past performance is not a guarantee of future performance, nor is it constant with time and does not constitute in any case a guarantee of future performance.

CUMULATIVE PERFORMANCE	1 month	1 year	3 years	3y (ann.)	5 years	5y (ann.)
FUND (net)	-0,03%	7,81%	4,95%	1,62%	12,49%	2,38%
BENCHMARK	-0,09%	3,53%	5,56%	1,82%	8,35%	1,62%
YEARLY PERFORMANCE	2021	2020	2019	2018	2017	2016
FUND (net)	0,86%	1,38%	5,34%	-4,42%	5,40%	3,08%
BENCHMARK	-0,38%	1,66%	4,65%	-0,97%	1,91%	3,57%
COMPARABLE FUNDS - (206)						
UNIVERSE AVERAGE		2,34%	5,68%	-2,23%	2,63%	
FUND QUARTILE IN UNIVERSE		3	3	4	1	

# MONACO CORPORATE BOND **EURO**



# May 2021

#### **FUND MANAGEMENT COMPANY**

Compagnie Monégasque de Gestion SAM 13, bd Princesse Charlotte Principauté de Monaco

#### **FUND MANAGER**



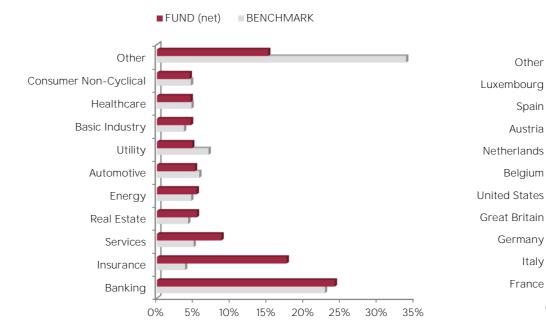
Cyril lafrate CMG

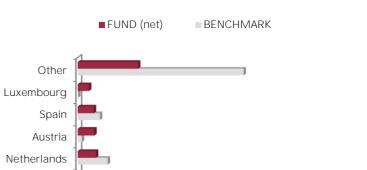
#### **DISCLAIMER**

The information contained in this document has as objective to inform the subscriber. This document is not intended as investment advice. No information or statements in this document should be considered as a recommendation. The funds under Monegasque law as well as the SICAV under Luxembourg law are exclusively distributed by CMB Monaco. Copies of this document and the complete prospectus can be obtained for free from CMB Monaco and Compagnie Monégasque de Gestion (CMG) as well as from the website www.cmb.mc.

The index data ICE BoFAML EMU Corporate 1-10 years is the property of ICE Data Indices, LLC, its affiliates ("ICE Data") and/or its Third Party Suppliers and has been licensed for use by CMB Monaco. ICE Data and its Third Party Suppliers accept no liability in connection with its use. See prospectus for a full copy of the Disclaimer.

### **SECTOR ALLOCATION**





**COUNTRY ALLOCATION** 

#### MATURITY ALLOCATION

■FUND (net) ■BENCHMARK

50%

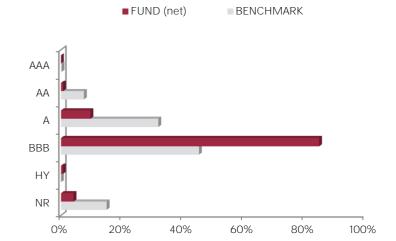
#### **RATING ALLOCATION**

20%

30%

40%

50%



#### 3-5y 1-3y 0-1y 0% 10% 20% 30% 40%

## **RISK INDICATOR**

>10y

7-10y

5-7y

METRICS	INDICATORS			
Interest Rate Sensitivity	3,26%			
Average Rating	BBB+			
Yield	0,77%			
Fund Volatility	1,72%			
Maturity (except futures)	4,07			

### TOP 10 POSITIONS OF 221

Belgium

Italy

France

NAME	WEIGHT
IPSEN SA	1,6%
BOLLORE SA	1,4%
BANQ FED CRD MUT	1,4%
CREDIT LOGEMENT	1,4%
NEOPOST SA	1,3%
FORTIS BNK SA/NV	1,3%
CAIXABANK	1,2%
ALPHA TRAINS FIN	1,2%
CRED AGRICOLE SA	1,2%
MEDIOBANCA SPA	1,2%
Total	13,2%

# MANAGEMENT COMMENT

See French version.