# MONACO COURT TERME USD



May 2021

#### Key Data

Net Asset Value as of 31.05.2021 \$ 6 369,95 (R), \$ 102 385,14 (I)

Total net assets \$ 405,88m

Reference currency
US Dollar (\$)

#### **FUND DATA**

Fund under Monegasque Law Bloomberg Ticker MONCTUS MN

ISIN code

*MC0010000206, MC0010001121 (Inst. Min. 5M)* 

Indice de référence

Libor USD 3-month capitalised

Recommended investment horizon

Minimum 3 months

Profit allocation
Capitalisation

NAV Frequency

Daily

Management commission (max) 0,5% / 0,35% (Inst.)

redemptions nil, value date T+1

Subscription and redemption conditions
Orders are centralised every working
day in Monaco at CMB Monaco at
11.00am, and executed based on the net
asset value of that day. Commissions:
subscriptions nil, value date T+1;

*Inception date* 14 April 2006

Depository Bank

CMB Monaco 23, avenue de la Costa Principauté de Monaco

# Net Asset Value publication mode

Published in the "Journal de Monaco" and Idisplayed at CMB Monaco headquarters and in CMB Monaco branches. Our funds' net asset values are regularly published and updated on the website www.cmb.mc

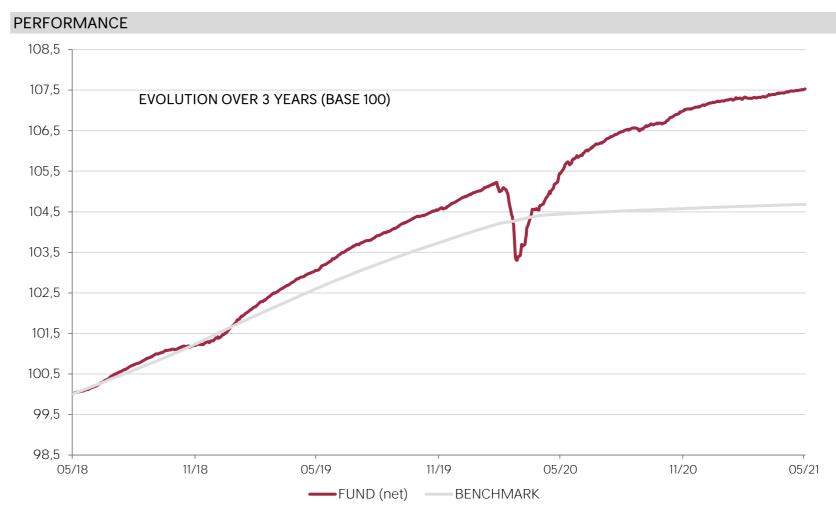
### INVESTMENT UNIVERSE AND PHILOSOPHY

The fund MONACO COURT TERME USD invests in short term bonds or interest rate products with a maximum weighted average residual life of 18 months and an average rating of Investment Grade.

The management is discretionary and conviction based with weak interest rate and credit sensitivities and a strong diversification across issuers and sectors.

#### **RISK PROFILE**

The risk indicator, based on past volatility, cannot cover all types of risks to which the fund may be exposed. It is possible that the past data used does not constitute a reliable indication of the future risk profile. The category associated with this fund is not a guarantee and can evolve with time. The lowest category is not synonymous with a "riskless" investment.



Past performance is not a guarantee of future performance, nor is it constant with time and does not constitute in any case a guarantee of future performance.

CUMULATIVE PERFORMANCE	1 month	1 year	3 years	3y (ann.)	5 years	5y (ann.)
FUND (net)	0,09%	1,98%	7,53%	2,45%	11,06%	2,12%
BENCHMARK	0,01%	0,23%	4,68%	1,54%	7,38%	1,43%
YEARLY PERFORMANCE	2021	2020	2019	2018	2017	2016
FUND (net)	0,38%	2,20%	3,39%	2,06%	1,66%	1,71%
BENCHMARK	0,08%	0,66%	2,39%	2,38%	1,23%	0,71%
COMPARABLE FUNDS - (56)						
UNIVERSE AVERAGE		2,09%	3,46%	0,99%	1,15%	
FUND QUARTILE IN UNIVERSE		2	2	1	1	

# MONACO COURT TERME USD



# May 2021

#### **FUND MANAGEMENT COMPANY**

Compagnie Monégasque de Gestion SAM 13, bd Princesse Charlotte Principauté de Monaco

#### **FUND MANAGER**

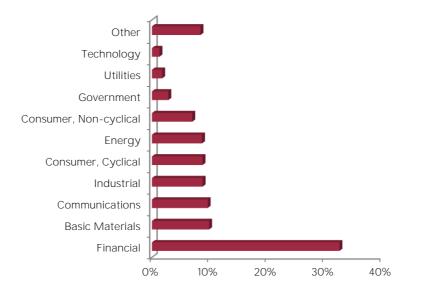


David Lasser CMG

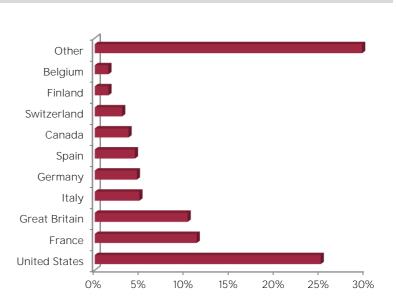
#### **DISCLAIMER**

The information contained in this document has as objective to inform the subscriber. This document is not intended as investment advice. No information or statements in this document should be considered as a recommendation. The funds under Monegasque law as well as the SICAV under Luxembourg law are exclusively distributed by CMB Monaco. Copies of this document and the complete prospectus can be obtained for free from CMB Monaco and Compagnie Monégasque de Gestion (CMG) as well as from the website www.cmb.mc.

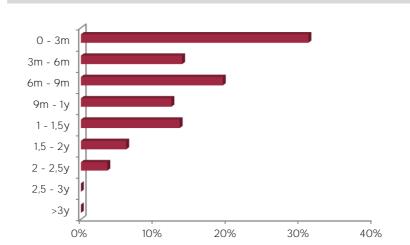
# SECTOR ALLOCATION



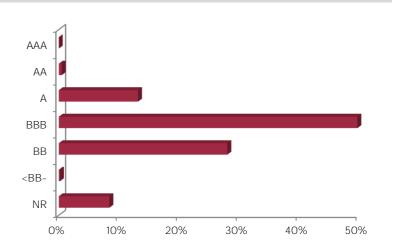
#### COUNTRY ALLOCATION



#### MATURITY ALLOCATION



#### RATING ALLOCATION



# **RISK INDICATORS**

METRICS	INDICATORS		
Interest Rate Sensitivity	0,32%		
Credit Sensitivity	0,56%		
Average Rating	BBB		
Yield	0,67%		
Fund Volatility	0,34%		
Maturity (except futures)	9 months		

# TOP 10 POSITIONS OF 118

NAME	WEIGHT
BEKAERT SA	2,7%
BAA FUNDING LTD	2,0%
CENOVUS ENERGY	1,6%
BASF SE	1,6%
ACCIONA FINANCIA	1,5%
SYNGENTA FINANCE	1,5%
BCI 0 % EURO COMMERCIAL P	1,5%
LEND LEASE EUR	1,5%
SABINE PASS LIQU	1,5%
ENSTAR GROUP LTD	1,4%
Total	16,8%

### MANAGEMENT COMMENT

See French version.