# CMB GLOBAL LUX COURT TERME USD



March 2024

#### Key Data

Net Asset Value as of 29.03.2024 \$ 5 588,87

Total net assets

\$ 17 90m

Reference currency

US Dollar (\$)

#### FUND DATA

Fund under Luxembourg Law Bloomberg Ticker

CMBCTUI LX

ISIN code

LU1753744421 (R), LU1897323926 (F)

Indice de référence

Libor USD 3-month capitalised

Recommended Investment horizon

Minimum 3 months

Profit allocation

Capitalisation

NAV Frequency

Daily

Ongoing charges 0,33%

## Subscription and redemption conditions

Orders are centralised every working day in Monaco at CMB Monaco at 11.00am, and executed based on the net asset value of that day. Commissions: subscriptions nil, value date T+2: redemptions nil, value date T+2

#### Inception date

22 March 2019

# Depository Bank

CMB Monaco 17, avenue des Spélugues Principauté de Monaco

# Net Asset Value publication mode


Published in the "Journal de Monaco" and ldisplayed at CMB Monaco headquarters and in CMB Monaco branches. Our funds' net asset values are regularly published and updated on the website www.cmb.mc

#### INVESTMENT UNIVERSE AND PHILOSOPHY

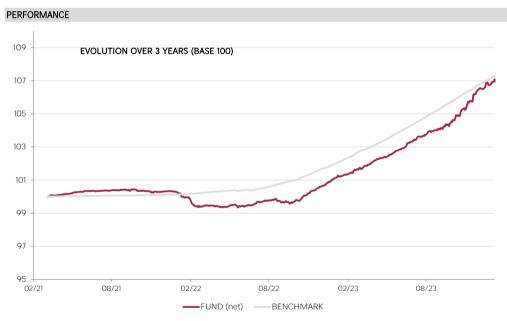
The fund GLOBAL LUX COURT TERME USD invests in short term bonds or interest rate products with a maximum weighted average residual life of 18 months and an average rating of Investment Grade.

The management is discretionary and conviction based with weak interest rate and credit sensitivities and a strong diversification across issuers and sectors.

#### **RISK PROFILE**



The risk indicator, based on past volatility, cannot cover all types of risks to which the fund may be exposed. It is possible that the past data used does not constitute a reliable indication of the future risk profile. The category associated with this fund is not a guarantee and can evolve with time. The lowest category is not synonymous with a "riskless" investment.



Past performance is not a guarantee of future performance, nor is it constant with time and does not constitute in any case a guarantee of future performance.

CUMULATIVE PERFORMANCE	1 month	1 year	3 years	3y (ann.)	5 years	5y (ann.)
FUND (net)	0,43%	5,71%	7,52%	2,45%	11,75%	2,25%
BENCHMARK	0,45%	5,24%	8,19%	2,66%	10,84%	2,08%
YEARLY PERFORMANCE	2024	2023	2022	2021	2020	2019
FUND (net)	0,91%	5,87%	0,33%	0,41%	1,91%	1,91%
BENCHMARK	1,29%	5,01%	1,60%	0,16%	0,66%	1,77%
COMPARABLE FUNDS - (41)						
UNIVERSE AVERAGE		6,27%	-2,41%	-0,20%	0,28%	0,32%
FUND QUARTILE IN UNIVERSE		2	1	100,00%	300,00%	300,00%

# CMB GLOBAL LUX COURT TERME USD



## March 2024

# FUND MANAGEMENT COMPANY

Mediobanca Management Comp. SA 2 Boulevard de la Foire L-1528 Luxembourg

#### FUND MANAGER



David Lasser CMG

#### SUSTAINABILITY RATING









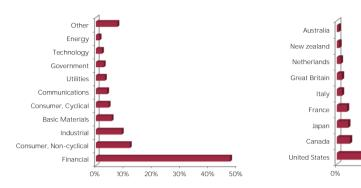
# M RNINGSTAR®

The rating is expressed as 1 to 5 "globes," whereby a higher number of globes indicates that the portfolio has lower ESG Risk. The number of globes a fund receives is determined relative to other funds in the same Morningstar Global Category.

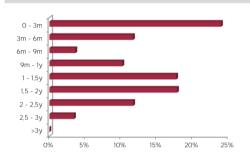
#### DISCLAIMER

The information contained in this document has as objective to inform the subscriber. This document is not intended as investment advice. No information or statements in this document should be considered as a recommendation. The funds under Monegasque law as well as the SICAV under Luxembourg law are exclusively distributed by CMB Monaco. Copies of this document and the complete prospectus can be obtained for free from CMB Monaco and Compagnie Monégasque de Gestion (CMG) as well as from the website www.cmb.mc.

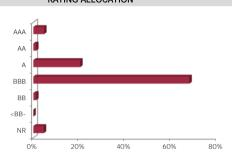
# SECTOR ALLOCATION COUNTRY ALLOCATION



# MATURITY ALLOCATION



# RATING ALLOCATION



40%

60%

80%

# **RISK INDICATORS**

METRICS	INDICATORS			
Duration	1,41%			
Credit Sensitivity	0,76%			
Average Rating	BBB			
Yield	6,39%			
Fund Volatility	0,78%			
Maturity (except futures)	14 months			

# TOP 10 POSITIONS OF 90

NAME	WEIGHT		
LYXOR SMART OVER	4,3%		
2 YR TSY NOTES USA JUN 28	4,3%		
2 YR TSY NOTES USA JUN 28	3,2%		
2 YR TSY NOTES USA JUN 28	3,2%		
2 YR TSY NOTES USA JUN 28	2,1%		
CHUGOKU ELEC PWR	1,6%		
ELEMENT FLEET MA	1,6%		
LENOVO GROUP LTD	1,6%		
CANTOR FITZGERAL	1,6%		
MANUF & TRADERS	1,3%		
Total	24,7%		

## MANAGEMENT COMMENT

The 2-year US Treasury was stable over the month at +4.62%. The probability of a rate cut by the US central bank in June is 53%. The Fed's cautious stance is supported by indicators such as the Core PCE, which is showing a resurgence. Moreover, economic growth does not require an accommodative policy. On the market, yields remain attractive but with credit premiums at low levels. The portfolio's duration has been maintained at a high level, as it is invested mainly in investment grade, with BBB- stocks sold during the month. The fund's carry is +6.10% gross.